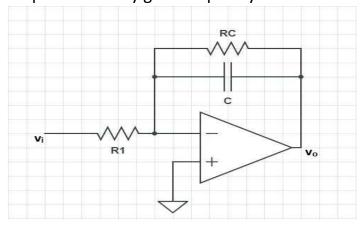
## Tutorial Assignments: Analog Signal Processing (EE60032),

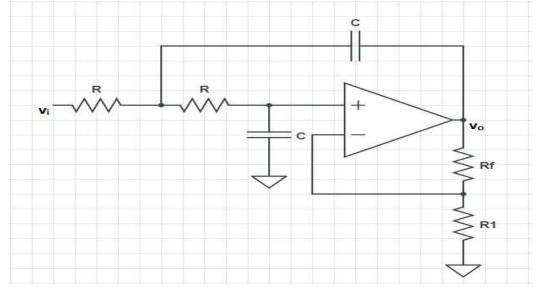
## Department of Electrical Engineering, Indian Institute of Technology, Kharagpur

Faculty: Ashis Maity Session: Autumn 2018

1. In the circuit, specify suitable component values to achieve -3 dB frequency of 1 kHz with a DC gain of 20 dB and an input resistance of 10 k $\Omega$ . Find out the unity gain frequency. What is the phase at unity gain frequency?

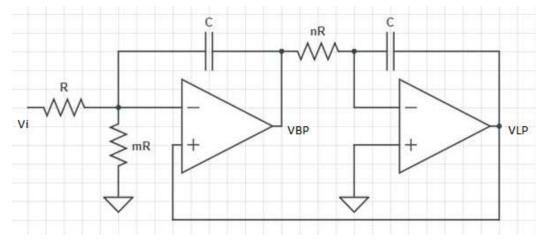


2. A second order KRC low pass filter with equal component design is shown in figure. Find out the component values to achieve  $f_0$ = 10 kHz and Q=5. Find out the DC gain.

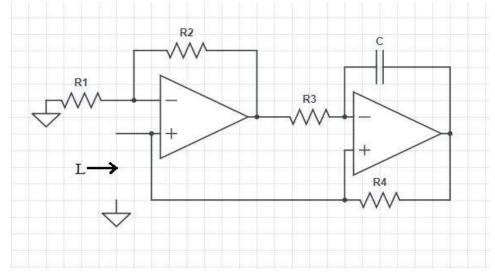


- 3. Draw a second order band pass filter using GIC block. Derive its transfer function. Find out the component values for a band pass response with  $f_0$ = 100 kHz and Q=25.
- 4. The simplified state variable filter shown in figure provides the low pass and band pass response using only two op-amps. Derive the overall transfer function  $V_{BP}/Vi$  and  $V_{LP}/Vi$ . Prove that  $Q = \sqrt{n(1+1/m)}$  and  $\omega_o = Q/nRC$ . Specify the component values for a band

pass response with  $f_0$ = 2 kHz and Q=10. What is the resonance gain of the circuit? What is the most serious drawback of the circuit?



5. Show that the following circuit simulates a grounded inductor with  $L=R_1R_3R_4C/R_2$ .



- 6. Find the Butterworth transfer function that meets the following low pass filter specifications:  $f_0$ = 10 kHz,  $A_{max}$ = 1dB,  $f_s$ = 15 kHz,  $A_{min}$ = 25 dB and DC gain= 1.
- 7. Find the Chebyshev transfer function that meets the same low pass filter specifications:  $f_o = 10 \text{ kHz}$ ,  $A_{max} = 1 \text{dB}$ ,  $f_s = 15 \text{ kHz}$ ,  $A_{min} = 25 \text{ dB}$  and DC gain = 1.
- 8. A low pass filter must provide a pass band flatness of 0.45 dB for f1<f2= 1 MHz and a stop band attenuation of 9 dB at  $f_2$ = 2 MHz. Determine the order of the Butterworth filter satisfying the requirements.
- 9. Using Sallen and Key topology as a core, design a Butterworth filter for the following response: pass band flatness of 0.45 dB for f1=1 MHz and stop band attenuation of 9 dB for f2=2 MHz.